



09.00 Introduction

M. Gargiulo (Bologna), G.A. Pasquinelli (Bologna)

09.15 SESSION 1

**ASYMPTOMATIC CAROTID DISEASE** 

Chairpersons: G.L. Faggioli (Bologna), G. Lanza (Milan)

Contemporary therapeutic approach to asymptomatic carotid stenosis

R. Naylor (Leicester)

Temporal trends and determinants of stroke risk in patients with medically treated asymptomatic carotid stenosis

G. de Borst (Utrecht)

Effect of ACST2 results on vascular surgery practice in Europe

A. Halliday (Oxford)

The incidence of ischemic events in a real-world population of patients with asymptomatic carotid disease

R. Pini (Bologna)

Does carotid disease effect cognitive performance?

K. Paraskevas (Athens)

Randomised controlled trials on carotid revascularization. Differences between trial populations and clinical practice

H. Eckstein (Munich)

10.30 Coffee break





## 10.50 SESSION 2 OTHER ONGOING ISSUES IN CEREBRO VASCULAR DISEASES

Chairpersons: A. Freyrie (Parma), A. Gaggiano (Turin)

High-on-treatment platelet reactivity in carotid artery stenting

M. Lenti (Perugia)

Are dual-layer stents effective in ameliorating the results of carotid artery revascularization?

A. Mansilha (Porto)

Treatment of acute ischemic stroke determined by carotid artery stenosis or occlusion: contemporary approach

L. Cirillo (Bologna)

Timing of carotid artery revascularization after an acute ischemic event

R. Naylor (Leicester)

Sex related differences in indication and procedural outcomes of carotid interventions

M. Venermo (Helsinki)

Treatment of proximal atherosclerotic lesions of the supraortic trunks

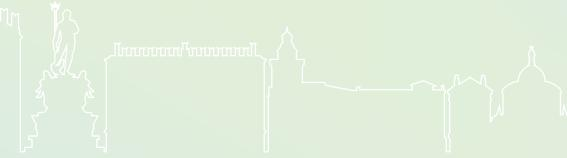
**G. de Borst** (Utrecht)

Strategies in the management of traumatic lesions of the neck

S. Lepidi (Trieste)

#### 12.15 KEY LECTURE

Present and future of carotid artery endovascular revascularization **A. Halliday** (Oxford)





## 12.40 LUNCH SESSION

## VASCULAR SURGEONS AND INTERVENTIONAL CARDIOLOGISTS TOGETHER ON THE PATIENT

Chairpersons: Presidente Collegio Ordinari MED 22, C. Marrozzini (Bologna)

The current role of coronary artery study in major vascular surgery

G. Tarantini (Padua)

A real world approach to the combined treatment of cardiac and carotid disease. Are current guidelines appropriate?

G. Esposito (Naples)

Vascular Access in Patients with Peripheral Arterial Disease Undergoing TAVR **F. Saia** (Bologna)

Surgical and endovascular treatment of vascular complications during TAVI

A. Kalberg (Milan)

TAVI and Aortic Disease: the results of combined treatment

S. Ancetti (Bologna)

## 13.40 Coffee break

# 14.00 SESSION 3 PERIPHERAL ARTERIAL OCCLUSIVE DISEASE AND SEVERE CALCIFIED LESIONS

Chairperson: N. Chakfé (Strasburg), M. Venermo (Helsinki)

Intravascular lithotripsy in hostile and calcified iliac access to facilitate aortic endovascular repair

S. Fazzini (Roma)

Flexible treatment of calcific common femoral artery disease

N. Troisi (Pisa)

Directional atherectomy in superficial femoral and popliteal arteries: alone or with drug coated balloon?

A. Micari (Messina)

New technology to cross, adjust and restore

M. Manzi (Abano Terme)

Pedal arterial calcification score is associated with the risk of major amputation in chronic limb-threatening ischemia

R. Ferraresi (Milan)



## 15.00 SESSION 4

## **NEW PERSPECTIVES IN HEMODIALYSIS PATIENTS**

Chairpersons: L. Di Marzo (Rome), A. Ippoliti (Roma)

A regenerative synthetic polymer vascular graft for arteriovenous fistula

M. Tozzi (Varese)

Percutaneous creation of hemodialysis fistula. Is there a role in the upper arm algorithm?

F. Fanelli (Firenze)

Percutaneous treatment of thrombosed hemodialysis arteriovenous fistulas with thromboaspiration

G.M. De Donato (Siena)

Deep venous arterialization for patients with no-option chronic limb-threatening ischemia

R. Ferraresi (Milano)

Postprocedural management in patients after percutaneous deep venous arterialization

J.P.M. de Vries (Groningen)

**16.00** Coffee break

## 16.20 SESSION 5 ENDOLEAKS IN EVAR

Chairpersons: **S. Bartoli** (Rome), **G. Nano** (Milan)

Late outcome of abdominal persistent type II endoleak

P. Sirignano (Rome)

Impact of intraoperative sac embolization on abdominal persistent type II endoleak

The role of fiber coils
The role of hydrogel coils
The role of plugs

C. Mascoli (Bologna)
M. Antonello (Padua)
P.F. Veroux (Catania)

Iliac landing zone in EVAR and prognostic factors for type IB endoleak

J.P.M. de Vries (Groningen)

Open conversion for treatment of endoleaks

P. Perini (Parma)



# 17.40 SESSION 6 ENDOVASCULAR TREATMENT OF AORTIC DISEASE IN OCTOGENARIAN PATIENTS

Chairpersons: A. Mansilha (Porto), I. Loftus (London)

EVAR in elective AAA repair

M. D'Oria (Trieste)

Iliac branch devices: outcome and indications

A Fargion (Firenze)

The FEVOC study: fenestrated endovascular aortic repair in octogenarian patients

C.F. Prendes (Munich)

TEVAR in elective thoracic aortic aneurysm repair

S. Bonardelli (Brescia)

Venous thromboembolism prophylaxis in endovascular aortic procedures

B. Cosmi (Bologna)

## 18.40 Closure of the day



## 8.30 SESSION 7

## THE TECHNOLOGY THAT SUPPORT WOUND HEALING IN CLTI

Chairpersons: F. Peinetti (Aosta), P. Zamboni (Ferrara)

Characteristic and minimal requirement for cell therapy point of care device

P. Provitera (New York)

The transplant of autologous monocytes

M. Abualhin (Bologna)

The transplant of adipose tissue

S. Ronchey (Rome)

## 09.10 SESSION 8 AORTIC ARCH DISEASE

■ Chairpersons: F. Grego (Padova), E.L.G. Verhoeven (Nuremberg)

Is endobentall a reality or a project?

S. Haulon (Paris)

Outcomes of fenestrated and branched endografts for partial and total endovascular repair of the aortic arch

P. Spath (Rimini)

Preliminary results from an italian national registry on the outcomes of fenestrated aortic arch endograft

G. Isernia (Perugia)

Triple-branch arch device with retrograde left common carotid branch

S. Haulon (Paris)

Single branch endograft for aortic arch disease

**G. Oderich** (Houston)

Treatment of late postcoarctation aortic aneurysms

G. Melissano (Milan)

10.25 Coffee break

Maramaran Armanan M



# 10.45 SESSION 9 TYPE B AORTIC DISSECTION

Chairpersons: T. Resch (Copenaghen), F. Verzini (Torino)

IRAD: Trends in management and outcomes of type B bortic dissection

S. Trimarchi (Milano)

Optimal timing of thoracic endovascular aortic repair for uncomplicated type B aortic dissection

N. Tsilimparis (Munich)

The endovascular septotomy techniques

Oderich G (Houston)

Custom made candy plug for distal false lumen occlusion in aortic dissection

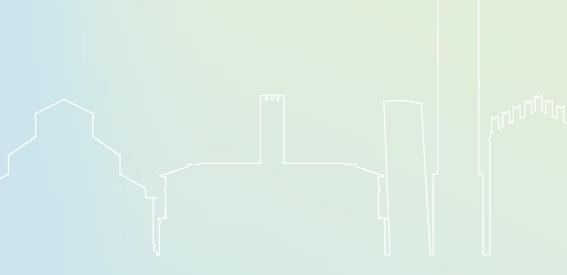
T. Kolbel (Hamburg)

Balloon inducted re-lamination and false lumen thrombosis in chronic type B aortic dissection

R. Silingardi (Modena)

Fenestrated-branched endovascular aortic repair of chronic post-dissection thoracoabdominal aortic aneurysms

B. Modarai (London)





## 12.00 SESSION 10 THORACO-ABDOMINAL AORTIC DISEASE

Chairpersons: S. Debus (Hamburg), C. Ruotolo (Napoli)

Outcomes after endovascular aortic intervention in patients with connective tissue disease

K. Mani (Uppsala)

Outcomes of elective and non-elective fenestrated-branched endovascular aortic repair for treatment of TAAAs

G. Oderich (Houston)

The association of sarcopenia and ASA score to spinal cord ischemia in patients treated with the t-branch device

T. Kölbel (Hamburg)

Risk score in predicting follow up mortality after endovascular treatment of TAAAs

E. Gallitto (Bologna)

In-hospital cost-effectiveness analysis of open versus staged fenestrated/ branched endovascular elective repair of thoracoabdominal aneurysms

L. Bertoglio (Brescia)

Centralisation of endovascular treatment of aortic arch disease and thoracoabdominal aortic aneurysm

I. Loftus (London)





# 13.15 LUNCH SESSION OPEN TREATMENT OF AORTO-VISCERAL AND ENDOGRAFT DISEASE

Chairpersons: R. Pulli (Firenze), P.F. Veroux (Catania)

Hybrid graft using retrograde visceral perfusion for thoracoabdominal aortic repair

S. Debus (Hamburg)

Surgical conversion of fenestrated and branched endografts

R. Chiesa (Milan)

Bovine pericardial grafts as conduit for aortic reconstruction in endograft infection

Y. Tshomba (Rome)

Open and endovascular treatment of chronic bowel ischemia

L. Chiche (Paris)





# 14.10 SESSION 11 TECHNOLOGICAL INNOVATION IN THE TREATMENT OF AORTIC DISEASE

Chairpersons: B. Modarai (London), A. Stella (Bologna)

Mechanical comparison between fenestrated endograft and physician-made fenestrations

N. Chakfé (Strasbourg)

Laser fenestration in the treatment of aortic arch disease

T.A. Resch (Copenaghen)

Preloaded delivery system for fenestrated endovascular aortic repair

N. Tsilimparis (Munich)

The new generation of balloon expandable endoprosthesis as a bridging stent for branched endovascular aortic repair

M. Austermann (Munster)

Double-cuff bidirectional branch in endovascular aortic repair

N. Dias (Malmo)

Inner branches in endovascular repair of complex abdominal and thoracoabdominal aortic aneurysms

E.L.G. Verhoeven (Nuremberg)

Multibranched low profile endografts for TAAA endovascular treatment **E. Gallitto** (*Bologna*)

Multibranched off-the-shelf stent graft in complex aortic aneurysms with narrow internal aortic lumen

C. Ferrer (Rome)

Femoral and axillary percutaneous access in advanced treatment of aortic disease

G. Pratesi (Genova)

CO2 angiography in advanced treatment of aortic disease

A. Vacirca (Bologna)



## GENERAL INFORMATION

#### **CONGRESS VENUE**

Royal Hotel Carlton Sala Imperiale - 1st floor Via Montebello 8 - 40121 Bologna

#### HOW TO REACH THE ROYAL HOTEL CARLTON

The Royal Hotel Carlton is located right in the centre of Bologna, next to its pedestrian precinct and a short walk from

the Railway Station and Piazza Maggiore.

To reach the hotel using GPS please select Via Milazzo 6 to avoid any amercement.

#### From the airport to the city centre:

Bologna G. Marconi Airport is located 5 km from Bologna city centre.

*By bus:* the Aerobus brings you to the Bologna train station every 15 minutes (travel time: approx. 20

minutes). Tickets can be purchased on the bus.

By taxi: approximately 10-15 minutes.

Taxi Numbers: Tel. +39-051-372727 or +39-051-534141.

#### LANGUAGE

The official language is English.

### **C.M.E. CREDITS (Only for Italian participants)**

#### **EVENT ID 335766**

The meeting has been accredited with 10.5 CME credits for Italian Physicians/Surgeons and Nurses.

### **FEE (VAT 22% INCLUDED)**

#### € 150,00

### The registration fee includes:

- Attendance to all scientific sessions
- Congress kit
- Attendance certificate
- Coffee-break
- Lunch box



#### **PAYMENT METHOD**

Payment will be made by Bank Transfer to FC EVENTI srl BANK Banco BPM S.p.A. Address Via Guerrazzi, 32 - 40125 BOLOGNA IBAN IT94T0503402437000000000077 BBAN T0503402437000000000077

BIC BAPPIT21208

Bank charges are the responsibility of the payer and should be paid at source in addition to the reaistration fees.

Please note that registration will not be effective until payment of the registration fee has been received by the Organizing Secretariat.

#### **ACCOMMODATION**

The Organizing Secretariat has booked a wide number of rooms at the congress venue. To require accommodation, please contact the Organizing Secretariat. All rooms will be reserved on a first-come-first-served basis.

#### **SECRETARIAT**

The Secretariat will be open throughout the Meeting sessions.

#### ATTENDANCE CERTIFICATE


Registered participants will receive an attendance certificate at the end of the Meeting.

#### LIABILITY AND INSURANCE

The Organizer is not able to take any responsibility whatsoever for injury or damage involving persons and property during the Meeting. Participants are advised to take out their own personal travel and health insurance for their trip.

### SCIENTIFIC DIRECTORS

Prof. Mauro Gargiulo, Prof. Gianluca Faggioli Unit of Vascular Surgery DIMES University of Bologna IRCCS S. Orsola University Hospital Via Massarenti, 9 - 40138 Bologna (Italy)



### ORGANISING SECRETARIAT AND CME PROVIDER

FC EVENTI Srl

Via Santo Stefano, 42 - 40125 Bologna Phone +39 (0)51 236895 - Fax +39 (0)51 2916933 E-mail: info@fc-eventi.com www.fc-eventi.com